
A Passive Solar Manufactured House Susanna Gross (CIRES) and Frank Evans (ATOC)

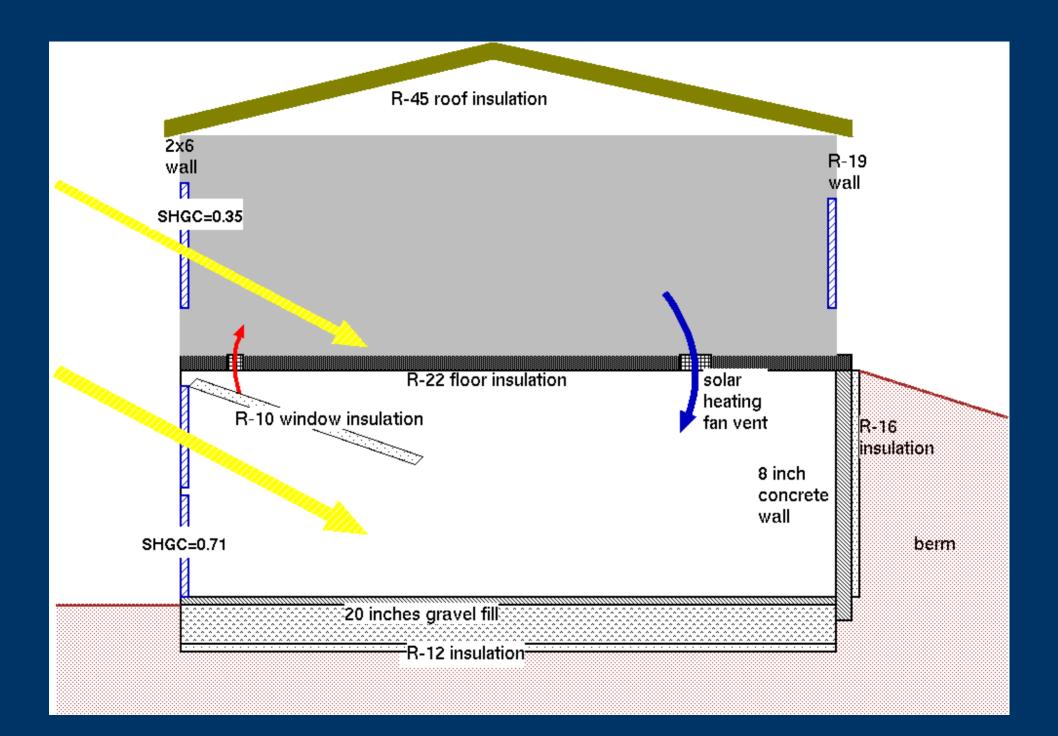


Design Goals

- Efficiency: >90% solar heating
- Low cost
- Conventional interior with windows for views
- Simplicity easy to build
- Autonomy runs itself
- Robust tolerant of errors
- Not a Status Symbol!

Solar Basement Design

- Basement provides solar collection and thermal mass .
- Basement is allowed to get hot, so glazing fraction can be high (22% of the floor area).
- Air circulates passively and actively.
- Basement window insulation is controlled.
- Heating system uses little electricity and provides storage space.



Ghost Mine Ranch 8250 feet elevation (2800 feet higher than Boulder) 8600 Heating deg days, (50% colder than Boulder) Sunnier than Boulder

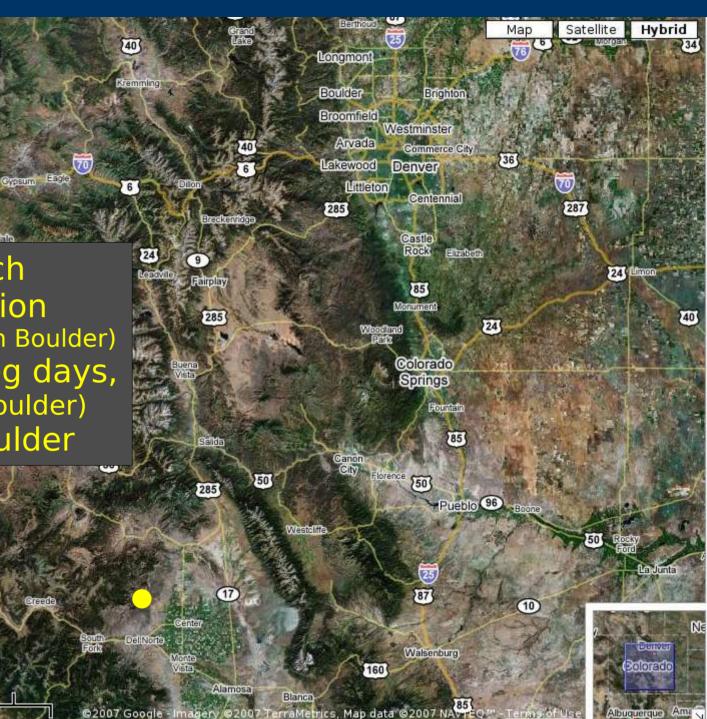
50

 Δ

 $\leftrightarrow \Rightarrow \rightarrow$

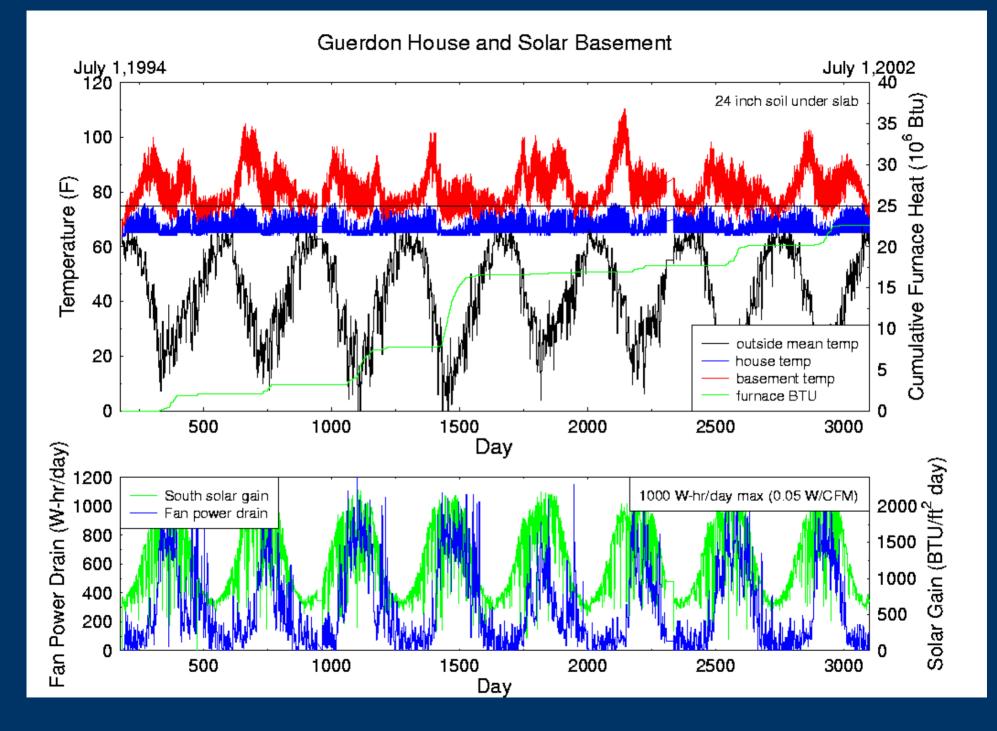
 \downarrow

+



Numerical Model for Design

- Fortran 90 program written to model thermal performance of solar design.
- Model driven with 8 years of hourly weather data gathered by the CoAgMet station in Center, CO.
- Model includes solar gain through windows, 1D heat transfer in concrete, 2D transfer in berm and soil, conduction through house walls, air infiltration, heat transfer with basement fan, and backup furnace use.
- Predicted propane use 7 gal/yr for solar design and ~360 gal/yr for the control.



Model Benefits and Drawbacks

- Modeling aided our decision making:
 - window placement
 - thermal mass
 - amount of insulation
- Modeling provided estimates of control case without basement.

- Modeling wasn't as accurate as expected.
- Modeling lacked turbulent and radiative heat transfer.








Construction Errors

- Missing insulation around footers
- Extra infiltration due to gap between house and foundation



Control System - picnet

- Program house_control.c uses picnet to control house.
- serial bus with 3 boards
 - A/D with temperature sensors
 - Relay board
 - Variable speed motor controller (unused)



House sensors and controls

- Temperature Sensors
 - basement window
 - basement air
 - basement north wall
 - house air
 - battery box

- Control relays
 - basement fan
 - basement insulation (garage door opener)
 - furnace
 - battery cooling pump and fan
 - heat recovery ventilator
 - power to internet hardware

Weather Station

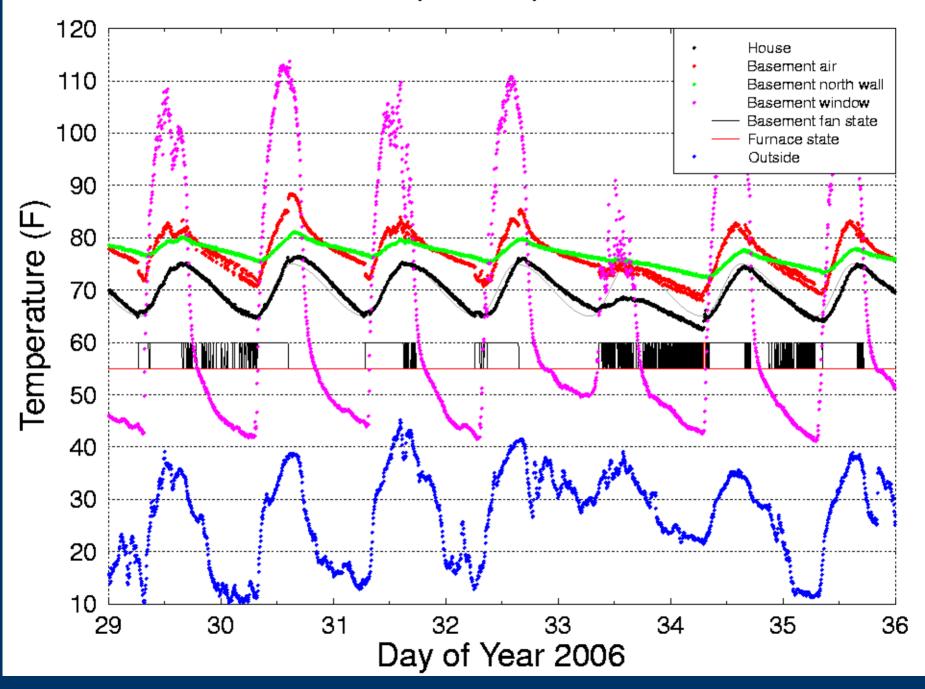


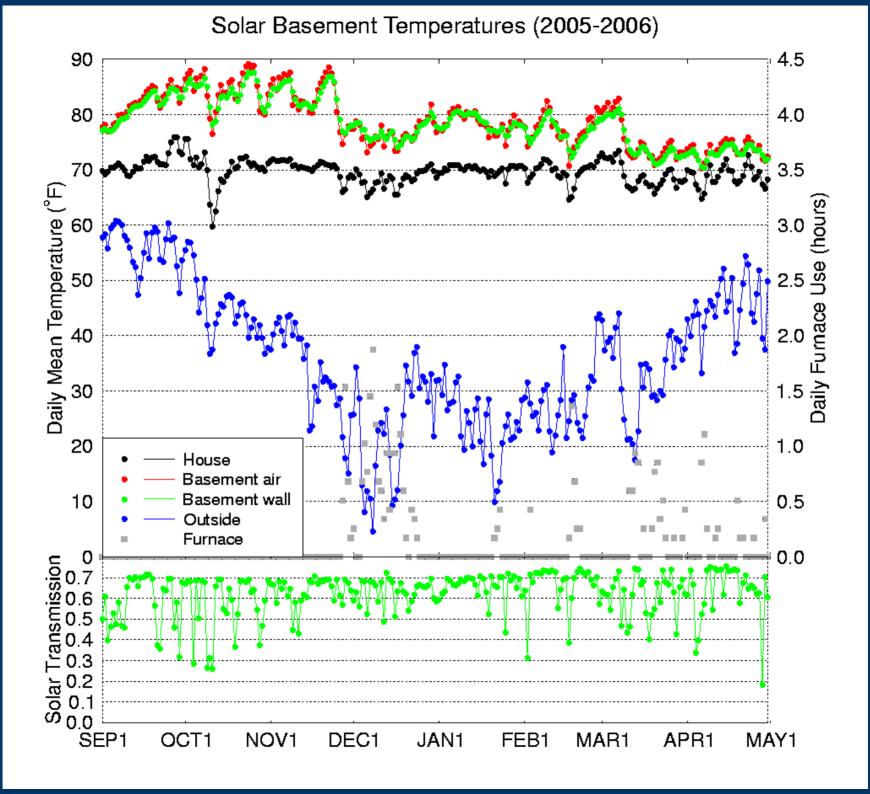
- Davis Vantage Pro
- data radioed to a data logger
- download via serial port on house control computer
- data uploaded to web and used to evaluate heating degree days

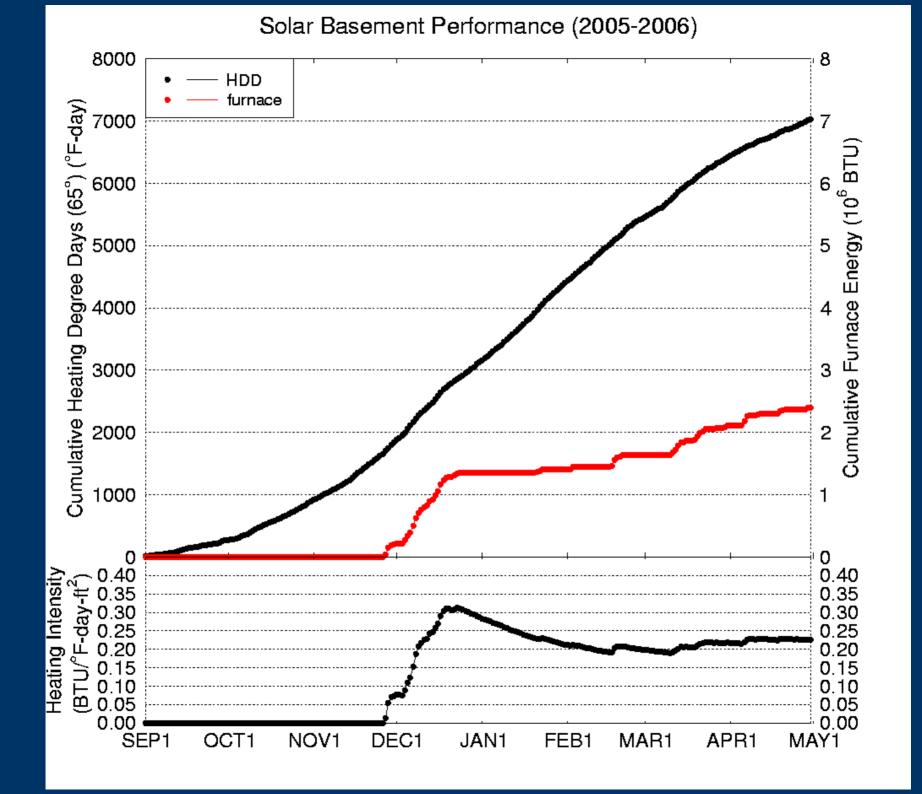
Efficiency Improvements

- House Window Insulation
 - Insulate windows at night in winter
 - 2 inch thick Styrofoam R10
- Sine wave thermostat
 - Heat is transferred most efficiently when the basement is warmest
 - Solar system brings house to 75F at 4PM, lets it fall to 65F at 8AM
- White tarps in front of basement


Example Temperatures







Toepfer house comparison



- Our neighbor
- Same climate, size orientation + shape
- Heated with 6 cords wood per year
- 10 BTU/(sq ft HDD)
 - our house uses
 0.2-0.7 BTU/
 (sq ft HDD)

Home Energy Saver Control

- On the web http://homeenergysaver.lbl.gov
- Estimates energy use from
 - construction, orientation and geometry
 - SHGC of windows, R-value of insulation
 - climate from weather station in Alamosa
- Correcting for actual HDD gives 930 gallons propane per year, compared to actual furnace use of 82 gallons in 2004-5 and 26 gallons in 2005-6.
- Our house is more than 90% solar heated.

Other Utilities

• water

- ¹/₂ horsepower pump, UV water purifier

sewer

- engineered septic system, too little soil

electricity

- 100% solar powered, 1440W PV panels

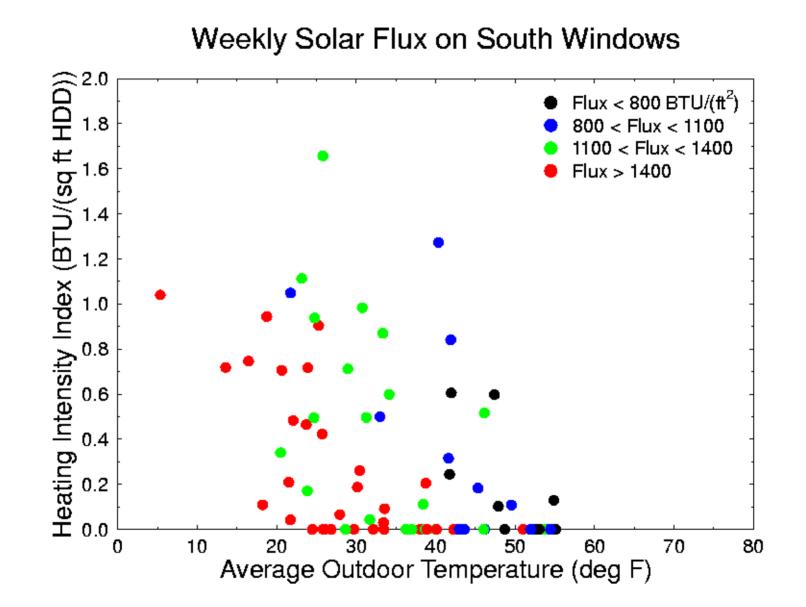
- propane 500 gallon buried tank
- internet

- 5.8 GHz wireless, 13 miles from AP

telephone – 3 Watt cell phone

Conclusions

- Basement cost ~ \$30-40K more than a stem wall foundation.
- Basement saves roughly 850 gallons propane, currently \$1700 per year.
 - Current yield ~5% but will increase with fuel prices
- Unique design may not have broad appeal.



Embodied Energy

- Our house consumed energy in its building, especially the concrete:
 - 2MJ/kg ~ 1500 gallons propane
 - concrete energy offset in 1-2 years
- Solar panels offset their energy of manufacture in < 4 years.
 - result from Holland, much less sunny place.
- Location of the house costs ~370 gal gasoline/year, temporarily. For best efficiency, we should all live in cities.

Cost Summary

• Land (35 acres) -	\$36K
• Well and pump -	8K
 Foundation - 	86K
– about 70% baser	nent
• Solar electricity -	21K
• Septic system -	20K
• House -	80K
 Automation - 	5K
Total:	\$256K